

Note: This valve also available as an operator. Refer to following page.

Series 50 SLW >> Model SLW53

Encapsulated Low Wattage — 3-Way Normally Closed Valve (exhaust to atmosphere)

General purpose valves for pneumatic and hydraulic applications. The versatility of these valves is increased to include the handling of hot air, hot water, refrigerants and many other media, by the use of different seals. Air and other fluids compatible with standard Buna seals. Hot water, steam, gasoline, oils, some hydraulic fluids, and many media require special seal materials.

- General purpose valve with reduced power consumption.
- For pneumatic and hydraulic application.
- NEMA 4 rating is standard with encapsulated coil.

OPERATING CONDITIONS

Media: Air and other fluids compatible with standard Buna seals. Hot water, steam, gasoline, oils, some hydraulic fluids, and many media require special seal materials. (Series 50 pressure ratings may change due to the viscosity of the liquid.)*

Valve Temperature Range: Standard Valves - 0°F (-18°C) to 140°F (60°C) ambient; 0°F (-18°C) to 150°F (65°C) media. Optional Valves - can tolerate much higher or much lower ambient and media temperatures.*

Maximum Operating Pressure Differentials: See table on proceeding page.

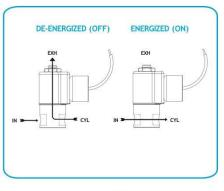
Burst Pressure: 5000 PSI Leakage: Bubble tight for standard valves. Vacuum: To 5 Microns*

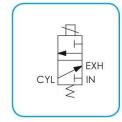
ELECTRICAL CHARACTERISTICS

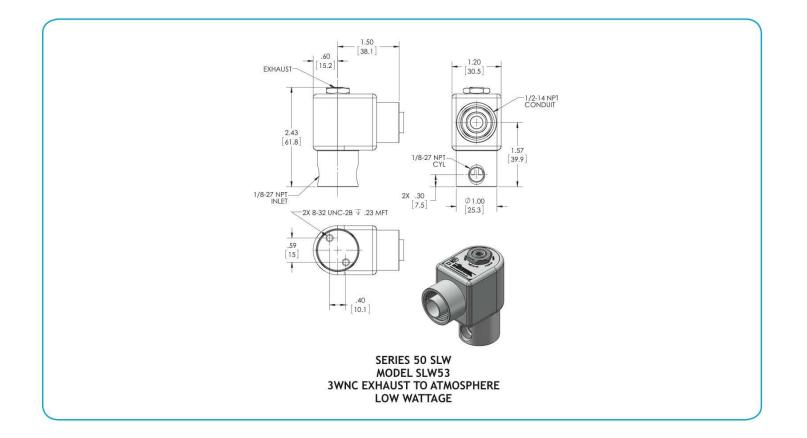
Coil Voltage: 12 to 370V AC 60 HZ. and 10.5 to 345V AC 50 HZ. – 3.5 to 120V DC Nominal Power: AC – 1.8 Watts DC – 1.8 Watts Coil Construction: Encapsulated Class F Coil with third wire ground Typical Response Time on Air: 4 - 16 Milliseconds Operating Speed: Up to 600 CPM Duty Cycle: Continuous

MECHANICAL CHARACTERISTICS

Body: Stainless Steel (Std.)
Internal Components: Stainless Steel
Elastomers: Nitrile (Buna) (Std.). Many other elastomers available.*
Orifice Diameter: See table on proceeding page.
Porting: 1/8" NPT (Std.)
Housing: Encapsulated with 1/2 NPT conduit
Listings: Listings: Most valves are UL and CSA listed – consult factory.
Life Expectancy: Millions of cycles, depending on application, lubrication, etc.
Valve Weight: 0.60 lbs
Repair Packs: See table on proceeding page.
Options: Alternate Port Locations, Metering, Alternate Elastomers, All Stainless Steel Construction*
* Consult representative or factory for options and specifications.







VALVE SPECIFICATIONS

MAX. OPER. PRESS. DIFF.								
GAS		LIQUID		ORIFICE SIZE		CV FACTOR		VALVE NUMBER
AC	DC	AC	DC	N.C.	N.O.	N.C.	N.O.	
215	135	215	135	1/32	1/32	.022	.020	SLW53GG8DCCP
215	120	120	65	1/32	3/64	.022	.048	SLW53GH8DCCP
135	50	40	30	1/32	1/16	.022	.075	SLW53GJ8DCCP
70	35	30	20	1/32	5/64	.022	.134	SLW53GV8DCCP
55	30	25	15	1/32	3/32	.022	.150	SLW53GK8DCCP
120	70	120	65	3/64	3/64	.055	.048	SLW53HH8DCCP
120	50	40	30	3/64	1/16	.055	.075	SLW53HJ8DCCP
70	35	30	20	3/64	5/64	.055	.134	SLW53HV8DCCP
55	30	25	15	3/64	3/32	.055	.150	SLW53HK8DCCP
85	40	40	30	1/16	1/16	.075	.075	SLW53JJ8DCCP
70	35	30	20	1/16	5/64	.075	.134	SLW53JV8DCCP
55	30	25	15	1/16	3/32	.075	.150	SLW53JK8DCCP
50	30	30	20	5/64	5/64	.134	.134	SLW53VV8DCCP
50	30	25	15	5/64	3/32	.134	.150	SLW53VK8DCCP
35	20	25	15	3/32	3/32	.156	.150	SLW53KK8DCCP

ORDERING INFORMATION:

WHEN ORDERING VALVES OR REPAIR PACKS ADD VOLTAGE AND FREQUENCY TO COMPLETE VALVE NUMBER. EXAMPLES: VALVE (SLW53JJ8DCCPL 120/60) REPAIR PACK (KSLW53JJD AC)

WHEN ORDERING OPERATORS ADD THE LETTER "O" TO THE FRONT OF THE VALVE NUMBER, REPLACE BODY PORT NUMBER WITH THE LETTER "D": EXAMPLE: OPERATOR (OSLW53JJ8DCCPL 120/60)