# HAZARDOUS LOCATION UALUES



**Note:** This valve also available as an operator. Refer to following page.

# Series E50 >> Model E55

## Hazardous Location — 3-Way Directional Control Valve

Peter Paul explosion proof valves are used where fire or explosion hazards exist due to the presence of flammable gases or vapors, flammable liquids, combustible dust, or easily ignitable fibers. Hazardous Location valves are recommended, or in some cases compulsory, where a high level of protection from explosion is required.

- Miniature Hazardous Location valve.
- Flame-Proof construction.
- · High quality engineering.

#### **OPERATING CONDITIONS**

**Media:** Air, and other fluids compatible with standard Buna seals. Hot water, steam, gasoline, oils, some hydraulic fluids, and many media require special seal materials. (Series 50 pressure ratings may change due to the viscosity of the liquid.).\*

**Valve Temperature Range:** Standard Valves - 0°F (-18°C) to 104°F (40°C) ambient; 0°F (-18°C) to 150°F (65°C) media. Optional Valves - can tolerate much higher or much lower ambient and media temperatures.\*

Maximum Operating Pressure Differentials: See table on proceeding page.

Burst Pressure: 5000 PSI

Leakage: Bubble tight for standard valves.

Vacuum: To 5 Microns\*

#### **ELECTRICAL CHARACTERISTICS**

**Coil Voltage:** 6.0 to 575V AC 60 HZ. and 5.4 to 515V AC 50 HZ. - 3.0 to 300V DC.

Nominal Power: AC - 5.6 Watts DC - 7.2 Watts

Coil Construction: Molded Class F with third wire ground (Std.), Class H or Potted (Opt.)

Typical Response Time on Air: 4 - 16 Milliseconds

Operating Speed: Up to 600 CPM

**Duty Cycle:** Continuous

### **MECHANICAL CHARACTERISTICS**

Body: Stainless Steel (Std.)

Internal Components: Stainless Steel

Elastomers: Nitrile (Buna) (Std.). Many other elastomers available.\*

Orifice Diameter: See table on proceeding page.

Porting: 1/8" NPT (Std.)

Housing: Flame-Proof construction with 1/2" NPT conduit

Listings: Valves are UL listed and CSA certified for Hazardous Locations — Class I, Div 1, Group C and D - Class II, Div 1,

Groups E, F, and G; Div 2, Groups C, D, E, F, and G

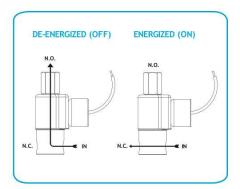
Life Expectancy: Millions of cycles, depending on application, lubrication, etc.

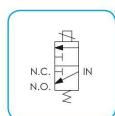
Valve Weight: 0.65 lbs

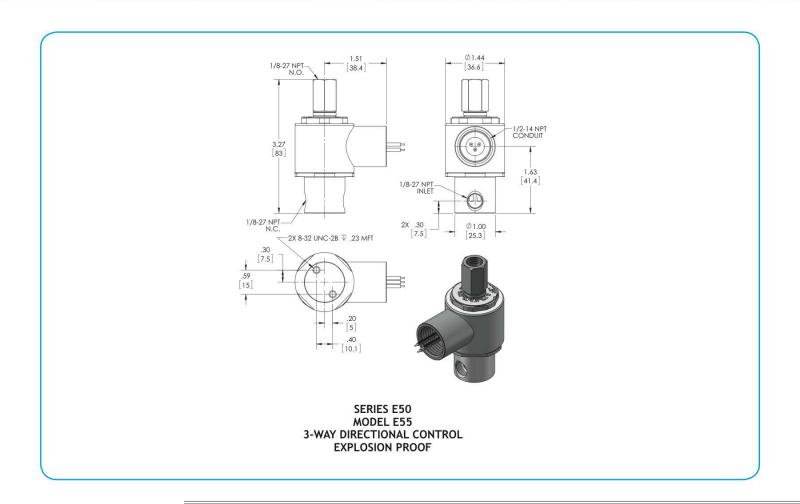
Repair Kits: See table on proceeding page.

Options: Alternate Port Locations, Metering, Alternate Elastomers, All Stainless Steel Construction\*

\* Consult representative or factory for options and specifications.







## **VALVE SPECIFICATIONS**

MAX. OPER. PRESS. DIFF.		ORIFICE SIZE		CV FACTOR		VALVE NUMBER
AC	DC	NC	NO	NC	NO	
300	200	1/32	1/32	.022	.020	E55GG8XCCM
200	100	3/64	3/64	.055	.048	E55HH8XCCM
100	50	1/16	1/16	.075	.075	E55JJ8XCCM
75	25	3/32	1/16	.156	.075	E55KJ8XCCM
75	40	3/32	3/32	.156	.156	E55KK8XCCM
65	20	1/8	1/16	.230	.075	E55NJ8XCCM
45	20	1/8	3/32	.230	.156	E55NK8XCCM

#### **ORDERING INFORMATION:**

WHEN ORDERING VALVES OR REPAIR PACKS ADD VOLTAGE AND FREQUENCY TO COMPLETE VALVE NUMBER. EXAMPLES: VALVE (E55KJ8XCCM 120/60) REPAIR PACK (5KE55KJ AC)

WHEN ORDERING OPERATORS ADD THE LETTER "O" TO THE FRONT OF THE VALVE NUMBER, REPLACE BODY PORT NUMBER WITH THE LETTER "D": EXAMPLE: OPERATOR (<u>O</u>E55KJ8<u>D</u>CCM 120/60)